

### TV competing in the land of giants

Colin Dixon, Founder & Chief Analyst, nScreenMedia <u>colin@nscreenmedia.com</u> | twitter: @nscreenmedia

Not for distribution or publication

John Martin, CEO, Turner Networks CES 2018





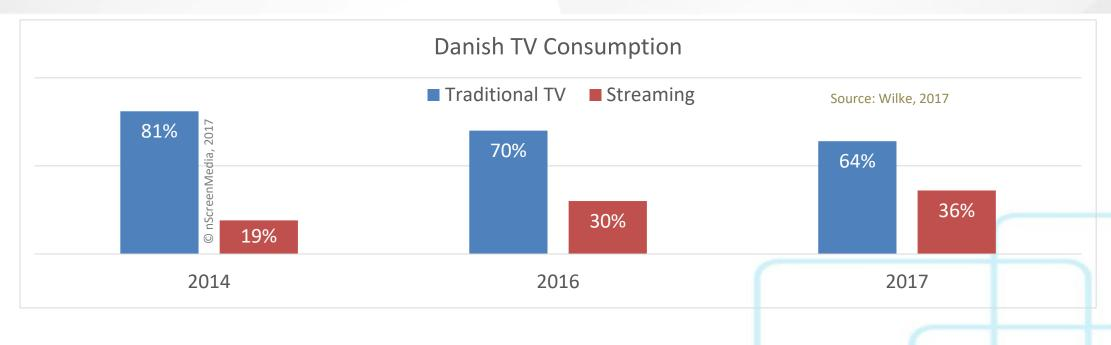
2

John Martin, CEO, Turner Networks CES 2018

# "My fear...is that by the time the industry gets to full addressability everybody is going to be watching on Hulu and Netflix."



### Live viewing is declining in Denmark



Flow TV consumption fallen consistently over last 4 years

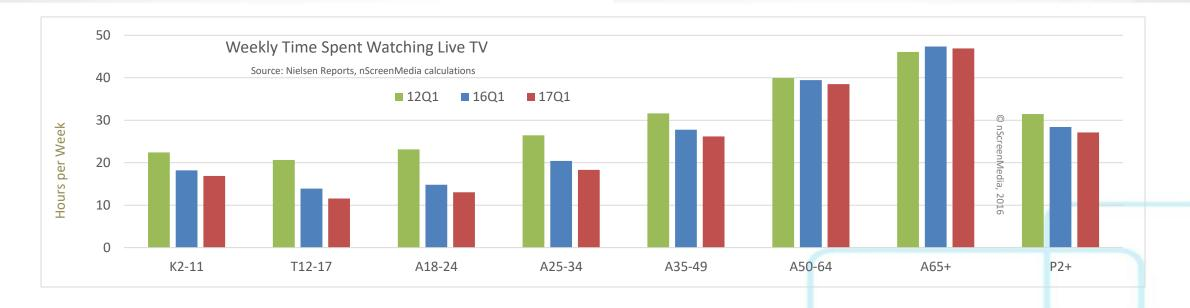
- 81% of total TV viewing time in 2014
- 64% in 2017
- Down 17%

Online streaming grown strongly over the same period

- 19% of total TV viewing time in 2014
- 36% in 2017
- Up 17%

## SCREENMEDIA

#### Live viewing is declining in the U.S.



Average adult in the US watches about 31 hours 27 minutes of TV per week

- About 4 hrs. 30 mins per day
- 5% year-over-year decline
- Down 14% from 2012

In the young decline much more rapid

- 18-24 down 12%YoY, 44% down since 2012
- 12-17 down 44% since 2012
- 50-63 down 4% since 2012

## SCREENMEDIA

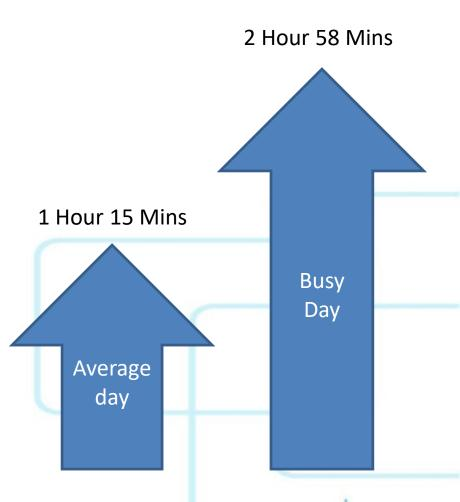
### First Sunday in January is SVOD day

Netflix average day usage:

- On an average day it delivers 125 million hours of video
- That is 1 hour and 15 minutes per subscribed account
- About 1 show per user per day

Netflix busiest day usage:

- Set on Sunday January 7<sup>th</sup> 2018
- Delivered 350 million hours of video
- That's 2 hours and 58 minutes per subscribed account
- Previous record set on Sunday Jan 8th 2017
  - Delivered 250 million hours of video
  - That's 2 hours and 30 minutes per subscribed account







#### HBO Now driving growth

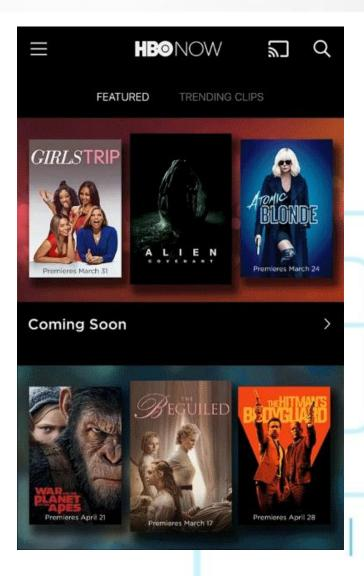
HBO Now launched in the U.S. April 2015

- A risky strategy at the time
- Took two years to amass 2 million subs
- Gained 3 million more Feb-Dec 2017

Overall HBO subs grew

- HBO increased total subscribers 5 million in 2017
- 70% from new online customers
- Driven by 1.8 million increase in broadband-only homes
  - 6 million altogether

HBO Now subs are worth more







#### MGM gets personal

MGM one of Hollywood's oldest studios

- James Bond, Stargate, Gone With the Wind
- TV brands including Shark Tank, The Voice, Stargate
- Works through distributors

Continues to work with distributors online

• Produced Handmaids Tale for Hulu

#### Now going direct

- Using digital to revitalize old brands
- Stargate Command
  - Including new live action series
- "New story-tellers to reimagine the brands and reinvigorate them for an entirely new audience"
  - Sam Toles, Head of Digital, MGM







#### Disney finally moving online

Disney has stood behind pay TV in the U.S.

- Only online delivery only with TV Everywhere
- Experimenting in UK with Disney Life

Changed in April

- Launched ESPN Plus
- Minor sports for \$2.99 a month
  - Subscribe to seasons of baseball, soccer etc.

Disney branded service in 2019

- After agreement with Netflix expires
- Buying 21<sup>st</sup> Century Fox to bolster library

Looks a lot like Netflix

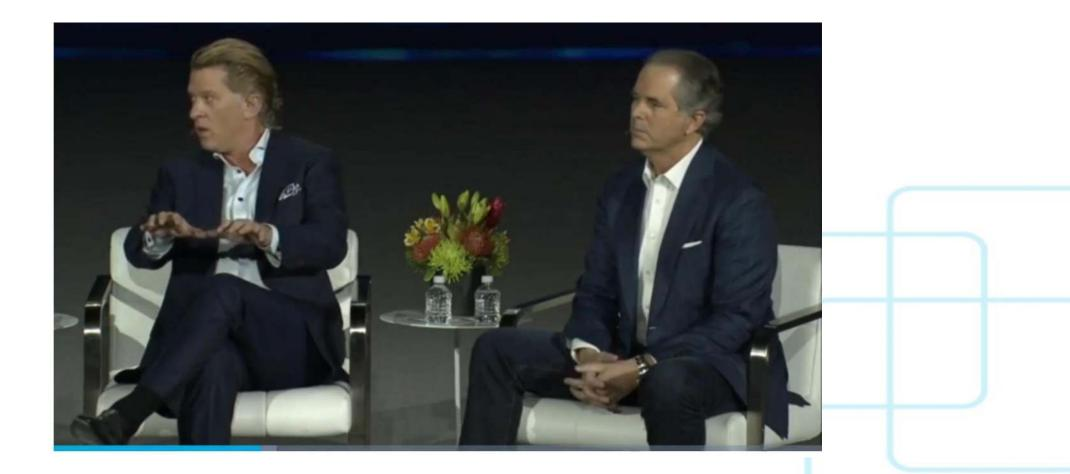
- Name brand service, content
- Probably ad-free
- BAMTech
- Below Netflix price



"Over time, our intention would be for that app to be the app that people experience ESPN on." Bob Iger, CEO Disney



Competing in the land of the giants





# "If you don't think that Facebook and Google and Amazon aren't the land of giants, think again!"



nScreenMedia is a resource to the Digital Media Industry as it transitions to the new infrastructure for multi-screen delivery. Through a mix of informed opinion, news, information and research nScreenMedia helps you make sense of multi-screen media.

www.nscreenmedia.com

#### Disclaimer

We at nScreenMedia use rigorous methodologies in constructing and validating our research and opinions. Our collective knowledge includes information gathered from public and private sources, industry interviews and other research sources. Since the markets nScreenMedia covers are subject to rapid change, nScreenMedia is not responsible for loss caused by any errors, omissions, or misinterpretation of the contents. All information is provided "as is" with no warranty implied or expressed. nScreenMedia disclaims any liability to any individual or organization that has made business or investment decisions based on reliance on the contents of our research.

#### **Copyright Notice**

This document is published by nScreenMedia, Copyright 2018 Reproduction is strictly forbidden unless authorized by nScreenMedia. This document must not be forwarded. It is for the personal use of the individual originally receiving it from the nScreenMedia only. You may use diagrams and data points in presentations and documents you create provided that: full attribution to nScreenMedia is included, you do not include more the 30% of the diagrams in a single presentation or document. All rights reserved.

